

Volkswagen Commercial Vehicles' Van Centres.

Working with you.


It's more than a van to you. You're more than a customer to us.

We know that when you choose Volkswagen Commercial Vehicles, you're looking for more than just four walls on four wheels. You want a van that looks after itself while you take care of business. A vehicle that makes a statement, as well as a delivery. An investment for the future that makes a difference today.



By being there to get to know how you work and what you need, we can offer you more – supporting your plans year after year. It means a partnership that lasts as long as your ownership, with a vehicle and a team that's with you for the journey.

Our dedicated network of Van Centres.
Over 20 Dealerships and 41 Authorised
Repairers means you're only around
45 minutes on average from our door.



Everything for the job... ...and the journey.

The right van.

We're commercial vehicle experts and finding the right van for your business is what makes us tick. We'll guide you through the range, take you on a test drive and cover all the options.

The right accessories.

From mudflaps to sat navs, plylining to roof racks, we'll work with you to create the perfect van – keeping everything 100% Volkswagen to aid high residuals.

The right finance.

Every business is different, so we stay flexible, with a range of finance packages to choose from. Depending on your preference, we'll go through the options to find the one that suits you best.

The right support.

Nothing matters more than keeping you mobile, so our servicing options are built around you. You'll also enjoy three-years' free Roadside Assistance with your new van.

The right service.

We understand it's the little things that make the difference, so we set high standards. We'll call you when we say, keep you informed on delivery dates and support you long after purchase.

And there's more...

We offer a lot more than you might think. From cost-effective van rental or an air conditioning recharge, to a wide selection of premium and budget replacement tyres, if we're not able to help, we'll try and point you in the right direction!









The ergoComfort suspension seats. Adjustable for a more comfortable driving position.

The optional ergoComfort and ergoActive suspension seats with 20-way adjustment are designed to deliver optimum comfort through the reduction of road-related jolts. The combination of electric and manual adjustment allows the driver to select their preferred seating position. In addition, should you desire, the massage function is also available for the ergoActive suspension seat only.



Assistance Systems.





Automatic Post-Collision Braking System.

Fitted as standard, the Automatic Post-Collision Braking System triggers braking after a collision, with the aim of preventing secondary collisions.









Adaptive Cruise Control (ACC).

Optional ACC uses a front radar to measure the distance (up to 120 metres) and speed relative to vehicles driving ahead. It automatically regulates the pre-set distance. ACC also includes the Front Assist with City Emergency Braking System. This detects critical distances, warns of hazardous situations and when necessary, a speed of up to 18mph triggers emergency braking.



Lane Keeping Assist.1

Available as an option, Lane Keeping Assist countersteers the vehicle if the driver unintentionally drifts from a lane. The system also emits audible and visual warnings via the multi-function display to alert the driver of danger.



Light Assist high-beam assistant.

This practical option automatically dips the headlights when it detects oncoming vehicles, or vehicles travelling ahead, to prevent other drivers from becoming dazzled. The system automatically switches on the high-beam headlights when the vehicle is travelling above 60 kmph in darkness.



Electromechanical Servotronic steering.

Fitted as standard, Electromechanical Servotronic steering provides a speed-sensitive operation with active return. This improves the steering feel around the mid-point, providing improved levels of steering precision.



Electronic Stabilisation Programme (ESP).

Fitted as standard, ESP is designed to prevent the vehicle from swerving in critical driving conditions by controlled and targeted intervention in the brakes and engine management system. This helps to maximise directional stability.



Cruise control.*

At 18mph and above, the system maintains your chosen preset speed through uphill and downhill inclines. Standard on all models.



Tyre pressure monitoring system. 1*

Displays the current pressure for every tyre and warns of deviations from the set pressure. Optional on all models.



Driver Alert System.

Uses visual and audible warning signals to recommend that the driver takes a break as soon as it registers driving behaviour that indicates tiredness. Standard on all models.



Road Sign Display.*

Detects road signs and informs the driver about the current traffic situation. Optional on all models.



Fog lights with cornering function.*

Ensures optimum visibility in poor weather conditions and illuminates the roadside when turning. Standard on all models.



Hill Descent Assist. 2

Allows you to descend slopes in a safe, controlled way by regulating the engine speed and applying the brakes as necessary.



Hill Start Assist.

This prevents the vehicle from rolling back on inclines, making it easier to start off on uphill slopes. Standard on all models.



Lane Change Assist - Side Scan. *

Side Scan displays a warning signal on the exterior mirror as soon as one of its sensors detects a vehicle in a blind spot during a lane change.

Optional on all models.



Anti-lock braking system (ABS). 1

Prevents wheels from locking up and, thus, maintains manoeuvrability. Standard on all models.



Traction control system (ASR).

Prevents wheelspin on poor or unstable surfaces.



Driver's and front passenger's airbags.

Provides the best possible protection in the event of a frontal impact as a standard feature. Side airbags are also available as an option.



Seat belt warning.

If their seat belt is not fastened, the seat belt warning reminds the driver to fasten it with a visual warning when the engine is started, and an audible warning after setting off.

Standard on all models.







01 Composition Audio radio system.

Fitted as standard on the Startline, the Composition Audio radio system features a thin film transistor LCD screen, two USB (type-C) ports, Bluetooth®, SD card slot and four speakers delivering 20 watt output.



02 Composition Colour radio system.

Fitted as standard on the Trendline & Highline, the Composition Colour DAB+ radio system features a 6.5 inch TFT touch-screen colour display, two USB (type-C) ports, Bluetooth®, SD card slot and four speakers delivering 20 watt output. It also features App-Connect, an integrated eSIM and mobile online services as part of We Connect and We Connect Plus.

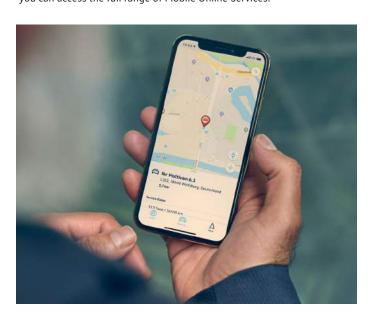


03 Discover Media satellite navigation system.

The Optional 'Discover Media' satellite navigation system features an 8 inch colour touch-screen with proximity sensor. The system also includes a 32GB media storage, natural voice control, free map updates via the internet and mobile online services with Volkswagen We Connect Plus, App-Connect and integrated eSIM.

We Connect Plus 1,2

With Volkswagen We Connect¹ driving will now be even more digital, closely integrated and comfortable. A wide range of services gives you quick access to the California 6.1 – conveniently via your smartphone. The heart of the system is the We Connect¹ App. It connects your smartphone to the vehicle with an integrated eSIM card. The standard We Connect¹ package includes various vehicle reports, useful tools for service planning and a breakdown call. Also included: the parking position finder, which guides you directly to the vehicle. You can add many other services with the We Connect Plus¹¹² package. For example, using your smartphone, the online anti-theft warning system immediately sends a message to the mobile phone in the event of burglary attempts, and thanks to online map updates, the map material is always up to date. To take advantage of these exclusive services, you can register today with the We Connect¹ Portal. Once your vehicle has been activated, you can access the full range of Mobile Online Services.











We Connect¹

Breakdown call

Information call

Parking Position

Automatic Accident Notification

Vehicle status

Doors & Lights

Vehicle Health Report

Driving Data

Service Scheduling

We Connect Plus^{1,2}

Online Traffic Information⁷

Online POI search

Online Map Update

Online Voice Control

Media Streaming⁶

Area Alert

Online anti-theft warning system³

Lock & Unlock⁴

Speed Alert

Horn & Turn Signals

Online Route Calculation

Filling Stations

Parking Spaces



Crafter Dropside **Startline**

Standard Equiptment

Exterior

Cab doors with power windows

Exhaust tailpipe extruding at vehicle center

Fuel tank filter secured by locking passenger door

End crossmember

Halogen twin headlamps

Load platform

Painted bumpers

Steel wheels 6.5J X 16

Underride guard on rear and side

Cab Area

"Double Grid" cloth upholstery

Heat insulated windshield made of laminated glass

Convenient storage compartments

Interior lighting in passenger compartment

Internal steps in passenger compartment

Electronically controlled heating system

Rubber floor covering in cab

Drivers seat with reach and rake adjustments

Dual passenger seat with storage

Electric front windows

12v sockets x2

Two reading lights

Audio & Communications

Mobile phone interface

"Composition Audio" - Bluetooth

Radio FM/AM

Safety & Security

Anti-lock Braking System (ABS)

Brake assist

Electronic Brake-Force Distributions (EBD)

Electronic Differential Lock (EDL)

Electronic stabilisation programme (ESP)

Height-adjustable head restraints

Hill start assist

Remote Central Locking with interior locking





Paint & upholstery



Candy White



Cherry Red



Deep Ocean Blue




Ontario Green



Indium Grey Metallic*



Reflex Silver Metallic*



"Memphis" Fabric



"Rpbusta" Fabric



Deep Black Pearl Effect*



"Pure Diamond" Leatherette

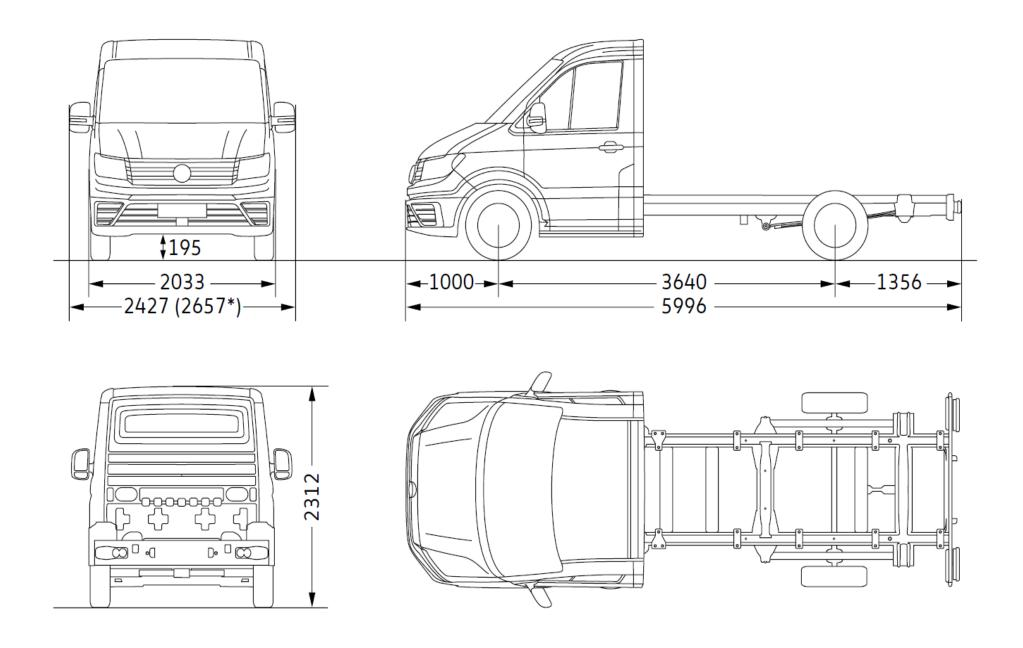
Engine & gearbox data

Engine specifications	2.0 TDI 140HP	2.0 TDI 177HP
Mixture preparation/injection method	Common-rail/exhaust-gas turbocharger	Common-rail/exhaust-gas turbocharger
EU exhaust emission standard	6d-TEMP-EVAP-ISC	6d-TEMP-EVAP-ISC
Number of cylinders	4	4
Cubic capacity	1,968cc	1,968cc
Output, HP at rpm	140 at 3,500-3,600	177 at 3,600
Torque, max. Nm at rpm	340 at 1,600-2,250	410 at 1,500-2,000
Fuel tank capacity	75 litres	75 litres
AdBlue® tank capacity	18 litres	18 litres
Diesel Particulate Filter [DPF]	•	•
6-speed manual gearbox	•	•
8-speed automatic gearbox	0	0
Front-wheel drive	•	•
Rear-wheel drive	0	0
4MOTION	0	0
Alternator	180 A	180 A
Battery	95 Ah	95 Ah

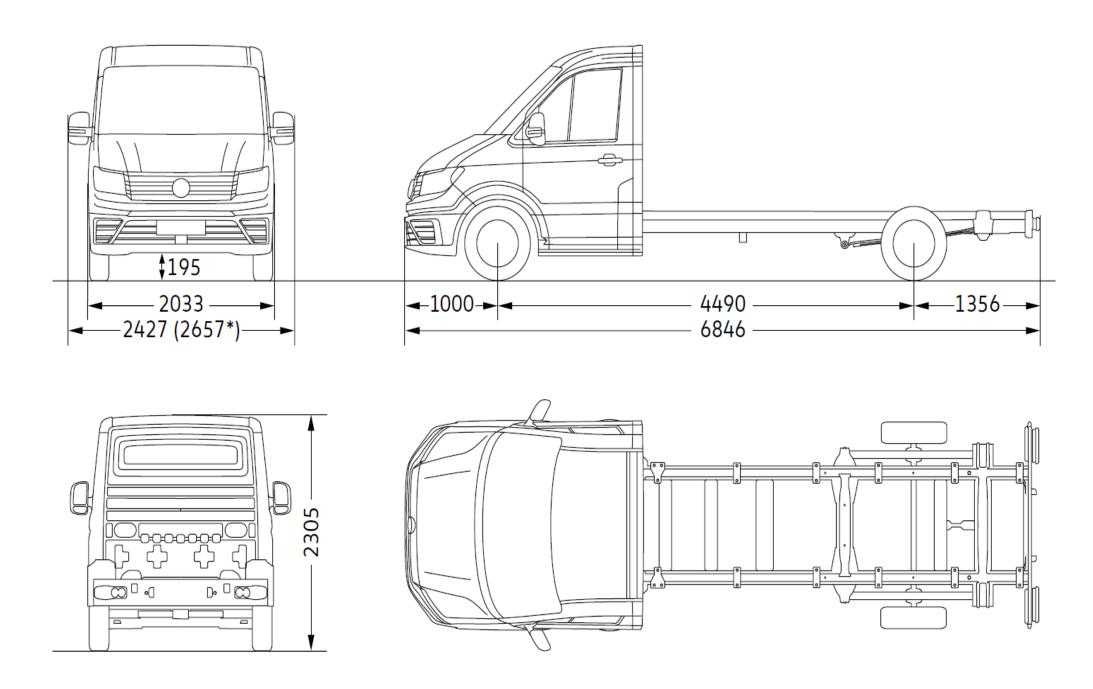
Dropside technical data & weights

Model	Engine	Engine (cc)	No. Doors	No. Seats	WLTP Co2 (g)	Gross Vehicle Weight (Kg)	Payload (Kg)	Unladen Weight (Kg)	Trailer mass braked/ unbraked	Axel weight front (Kg)	Axel weight rear (Kg)
CRAFTER DS 35 MWB 140HP M6F	103	1968	2	3	274	3500	1427	1998	3000 / 750	1800	2100
CRAFTER DS 35 MWB 177HP M6F	130	1968	2	3	274	3500	1418	2007	3000 / 750	1800	2100
CRAFTER DS 35 MWB 177HP A8F	130	1968	2	3	295	3500	1386	2039	3000 / 750	1800	2100
CRAFTER DS 35 MWB 177HP M6A	130	1968	2	3	289	3500	1291	2134	3000 / 750	1800	2100
CRAFTER DS 35 LWB 140HP M6F	103	1968	2	3	277	3500	1356	2069	3000 / 750	1800	2100
CRAFTER DS 35 LWB 177HP M6F	130	1968	2	3	277	3500	1347	2078	3000 / 750	1800	2100
CRAFTER DS 35 LWB 177HP A8F	130	1968	2	3	299	3500	1315	2110	3000 / 750	1800	2100
CRAFTER DS 35 LWB 177HP M6A	130	1968	2	3	294	3500	1220	2205	3000 / 750	1800	2100

Dropside MWB dimensions



Dropside LWB dimensions



Dropside pricelist

Startline

Medium Wheel Base

Model Code	Engine / Transmission	GVW(KG)	RRP* (ex VAT)	VRT	VAT	RRP (incl. VAT)	ROTR* (Incl Delivery)
SZBB4A	2.0 TDI 140hp 6-speed manual	3000	€ 28,590.99	€ 200.00	€ 6,004.01	€ 34,795.00	€ 35,745.00
SZBB8A	2.0 TDI 177hp 6-speed manual	3500	€ 30,235.27	€ 200.00	€ 6,349.73	€ 36,785.00	€ 37,735.00
SZBB8B	2.0 TDI 177hp 8-speed automatic	3500	€ 32,135.96	€ 200.00	€ 6,749.04	€ 39,085.00	€ 40,035.00
SZBB8Y	2.0 TDI 177hp 6-speed manual 4M	3500	€ 33,710.57	€ 200.00	€ 7,079.43	€ 40,990.00	€ 41,940.00

Long Wheel Base

Model Code	Engine / Transmission	GVW(KG)	RRP* (ex VAT)	VRT	VAT	RRP (incl. VAT)	ROTR* (Incl Delivery)
SZBB4A	2.0 TDI 140hp 6-speed manual	3000	€ 30,202.31	€ 200.00	€ 6,342.69	€ 36,745.00	€ 37,695.00
SZBB8A	2.0 TDI 177hp 6-speed manual	3500	€ 31,872.01	€ 200.00	€ 6,692.99	€ 38,765.00	€ 39,715.00
SZBB8B	2.0 TDI 177hp 8-speed automatic	3500	€ 33,458.48	€ 200.00	€ 7,026.52	€ 40,685.00	€ 41,635.00
SZBB8Y	2.0 TDI 177hp 6-speed manual 4M	3500	€ 35,367.49	€ 200.00	€ 7,427.51	€ 42,995.00	€ 43,945.00

The Crafter Dropside

This brochure supersedes all previous publications. Issue: 14 December 2020 www.volkswagenvans.ie

Please note: Screen technology does not allow exact reproduction of the paint and upholstery colours. Some of the vehicles shown are European specification and may be fitted with optional equipment or accessories that are available at extra cost, or do not reflect current specification. All data and specifications are in accordance with information available at the time of publication and are subject to change without notice. Vehicles not currently in Irish stock and customer order vehicles may take a number of weeks for delivery. Certain combinations of vehicle specifications and factory-fitted options are not compatible and therefore all orders received are subject to confirmation. Models, factory fitted-options and paint and upholstery options are subject to availability. Please check details and availability with an authorised Volkswagen Van Centre at the time of ordering.